



# SEQUENCE STRIP

Color & Black/White VERSIONS INCLUDED!





SEQUENCE STRIP

Color & Black/White VERSIONS INCLUDED!





#### PURPOSE:

• These hand washing strips visually depict the hand washing sequence that can be utilized by a child to easily visualize and follow the hand washing routine in the home or school setting.

#### INSTRUCTIONS TO PRINT:

- Print out on heavy cardstock, paper, or laminate.
- Includes 3 Versions:
  - I. With numbers and words
  - 2. With words
  - 3. With numbers
  - 4. Visuals only

#### INSTRUCTIONS TO ASSEMBLE:

- I. Select and cut out appropriate sequence strip for individual child.
- 2. Adhere to bathroom wall or near sink for ability to follow visuals.

#### HOME USE:

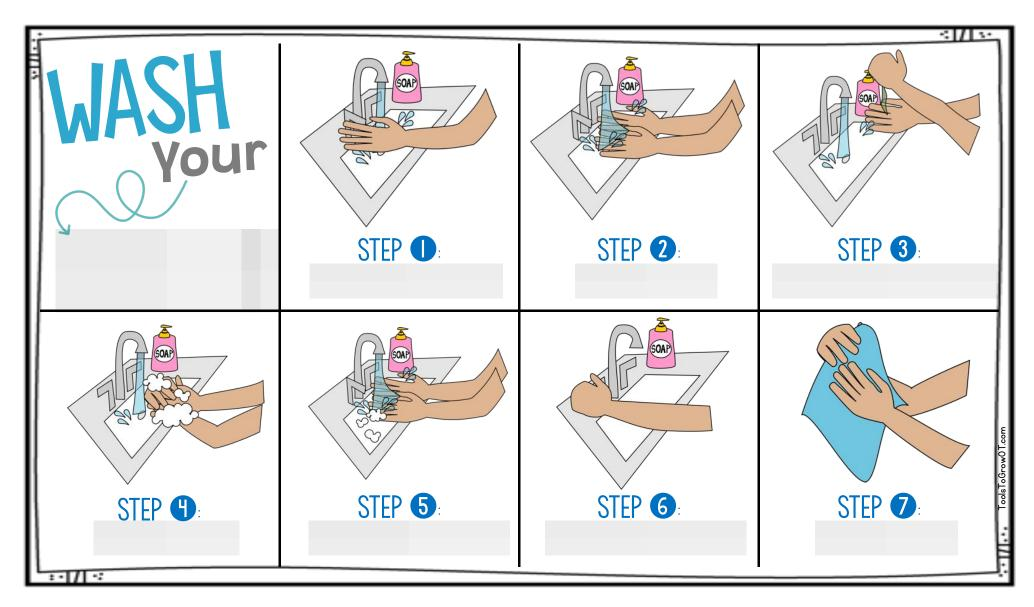
Explicitly teach and review each step in the hand washing routine prior to placing strip in bathroom/sink area.

Graphics by I Teach What's Your Superpower https://www.teacherspayteachers.com/Store/I-Teach-Whats-Your-Superpower-Megan-Favre Graphics from Poppydreamz https://www.teacherspayteachers.com/Store/Poppydreamz-Digital-Art


Borders From the Pond http://frompond.blogspot.com


## Version 1: NUMBERS & WORDS




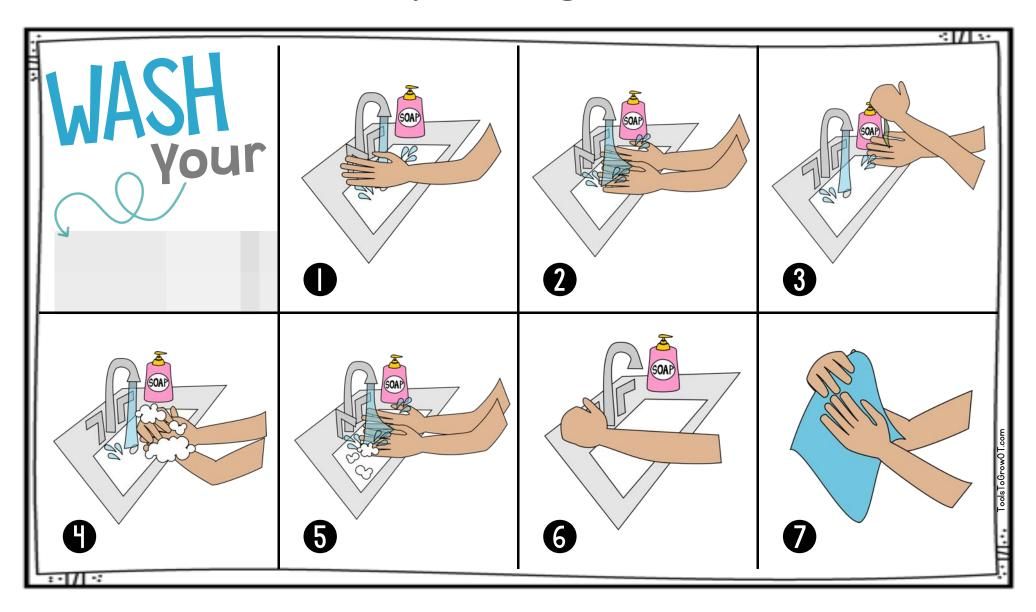


## Version 1: NUMBERS & WORDS

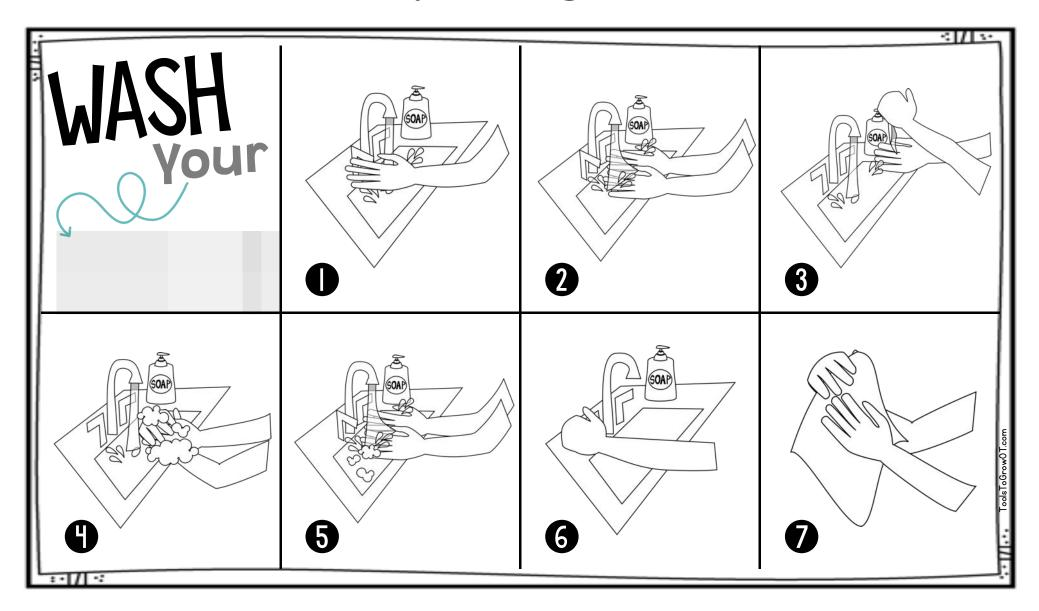




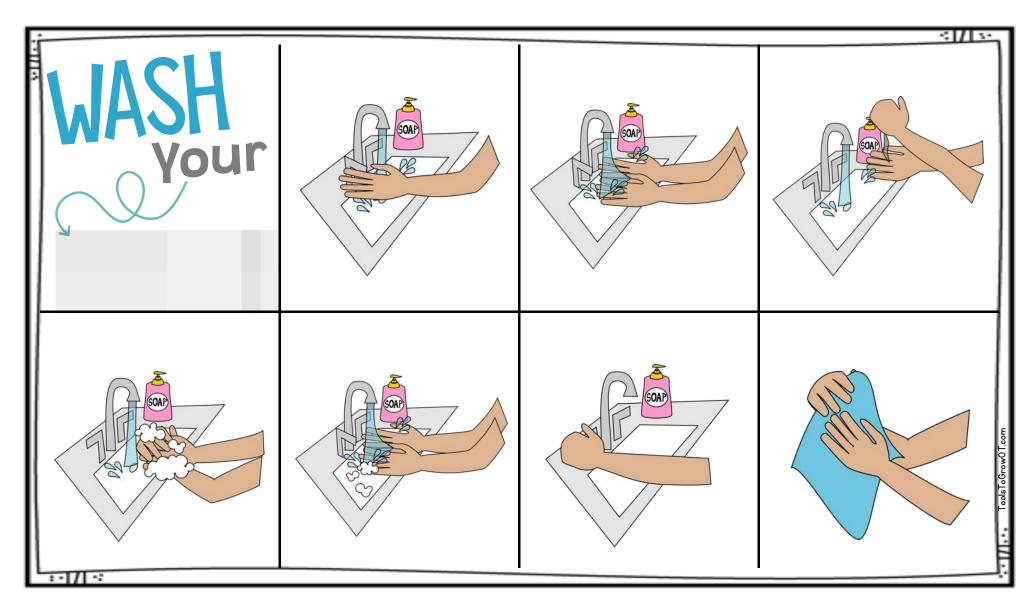





## Version 3: NUMBERS



## Version 9: VISUALS



## Version 9: VISUALS



## WASH Your HANDS!



#### PURPOSE:

• These hand washing strips visually depict the hand washing sequence that can be utilized by a child to easily visualize and follow the hand washing routine in the home or school setting.

#### INSTRUCTIONS TO PRINT:

- Print out on heavy cardstock, paper, or laminate.
- Includes 3 Versions:
  - I. With numbers and words
  - 2. With words
  - 3. With numbers
  - 4. Visuals only

#### INSTRUCTIONS TO ASSEMBLE:

- I. Select and cut out appropriate sequence strip for individual child.
- 2. Adhere to bathroom wall or near sink for ability to follow visuals.

#### **HOME USE:**

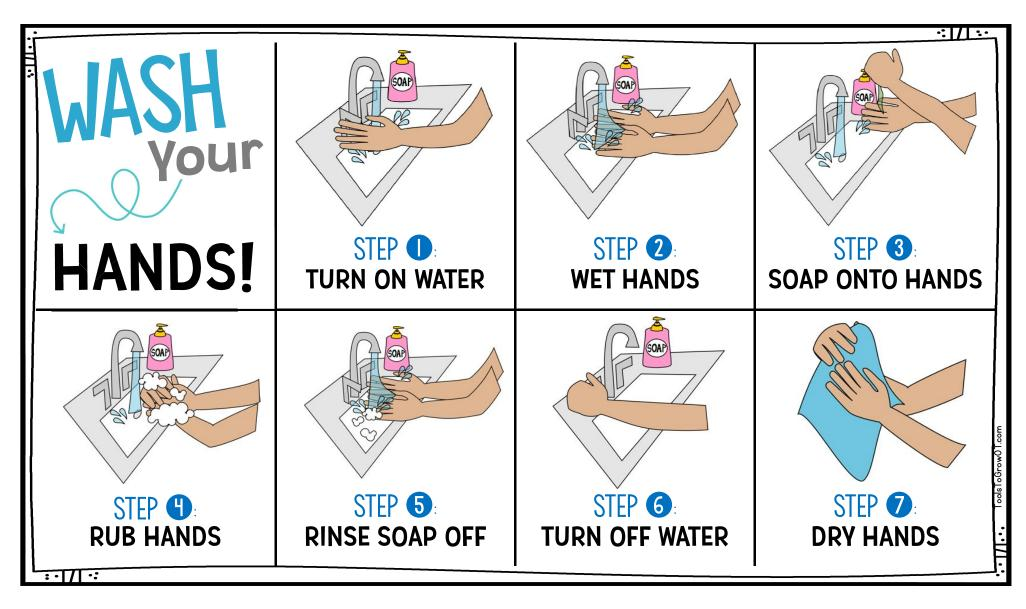
• Explicitly teach and review each step in the hand washing routine prior to placing strip in bathroom/sink area.

Graphics by I Teach What's Your Superpower https://www.teacherspoyteachers.com/Store/I-Teach-Whats-Your-Superpower-Megan-Favre Graphics from Poppydreamz https://www.teacherspayteachers.com/Store/Poppydreamz-Digital-Art


Borders From the Pond http://frompond.blogspot.com

## Version 1: NUMBERS & WORDS

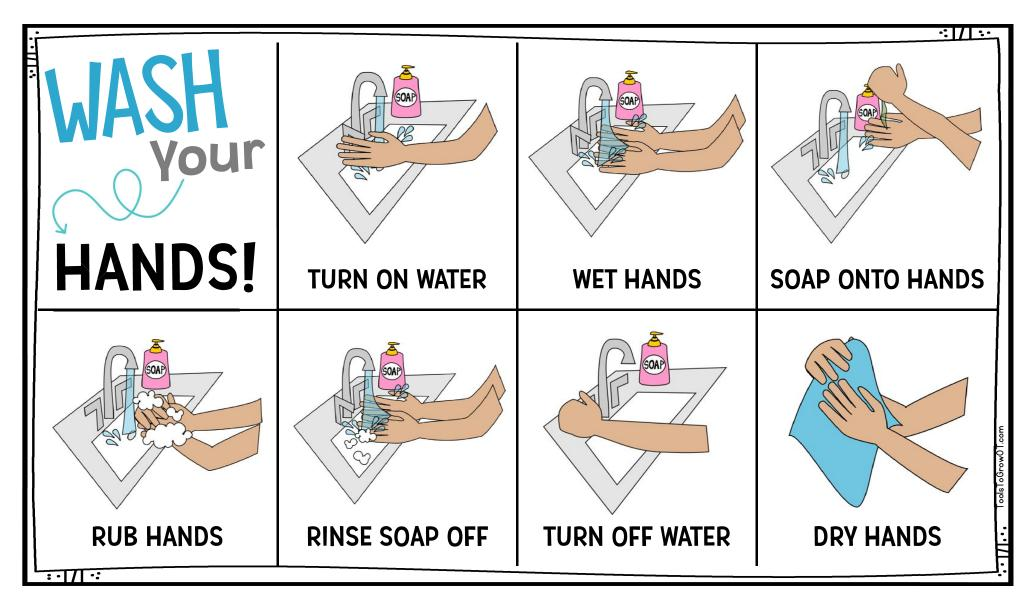





## Version D: NUMBERS & WORDS

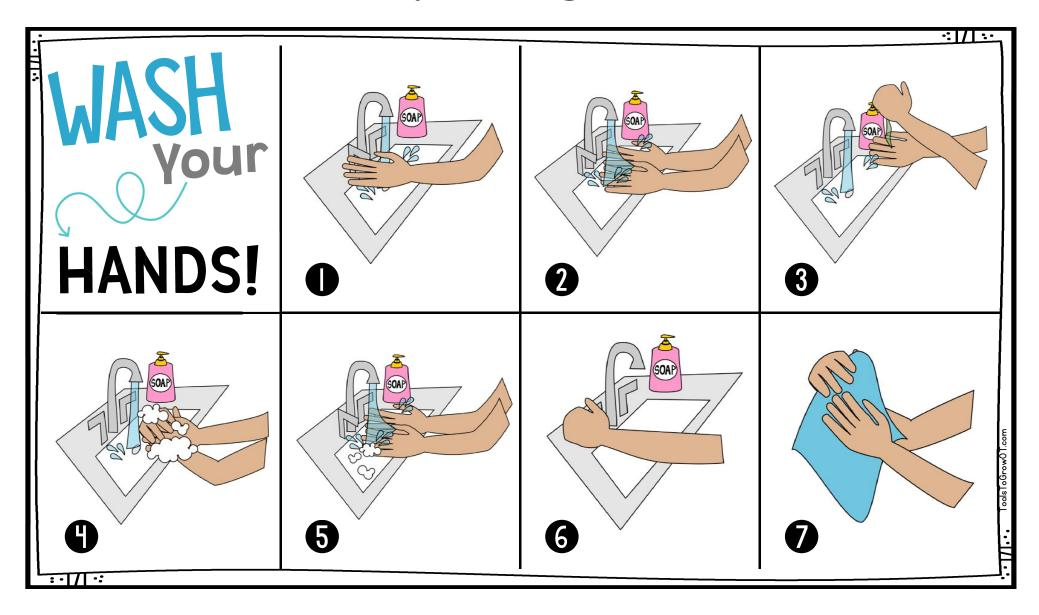









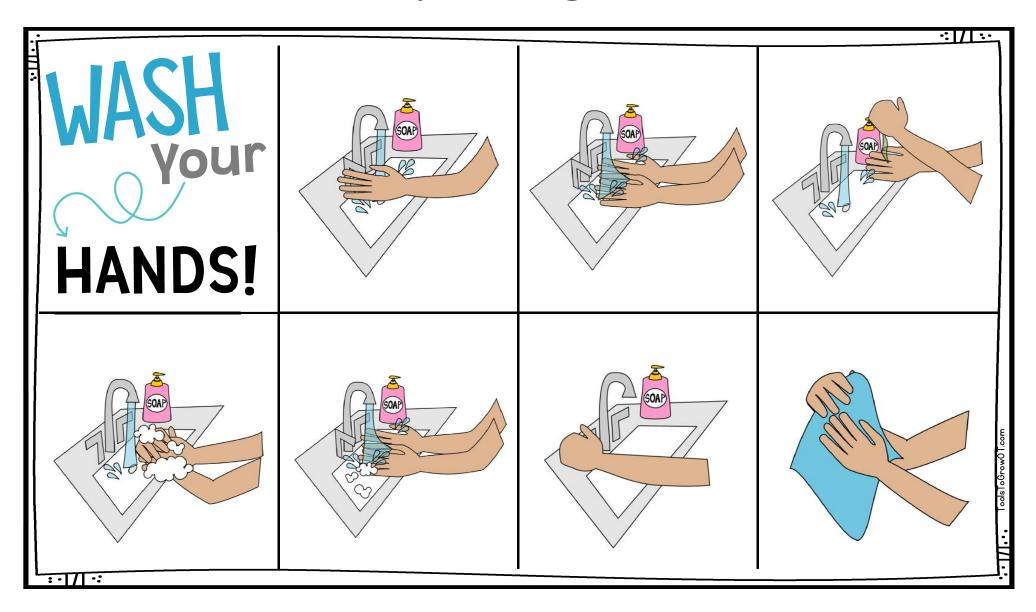
## Version 3: NUMBERS



## Version 3: NUMBERS



## Version 9: VISUALS



## Version 1: VISUALS

