

Starter - Listen and watch

Big Small Action Song for Kids | Learning Opposites | Learn English Children

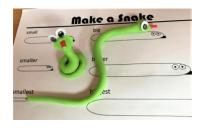
https://www.youtube.com/watch?v=ho0jqU6L88U

Playdough

Provide your learner with playdough or have a look at the link below for an easy homemade play dough recipe.







Ask your learner to make big and small balls, shapes, snakes...

LEGO



Have your child build different towers
with bricks or cans of food and
compare them.

Sorting caterpillar

Make two caterpillars that vary in size using recycled materials.

Have your child sort pompons, coins, buttons, pegs or any other item by size.



Threading



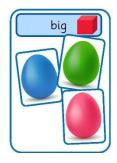
Help your child to practise some great fine motor skills by threading lots of 'big' necklaces and 'small' bracelets.

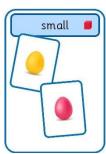
Size sort

Provide your learner with a magazine, a piece of paper, scissors, glue and



pencils. Ask him or her to draw the shape of a big and a small hand.





Using hand as a sorting reference, model your learner to cut things from the magazine and sort them into categories.

Learn online

Read and comment on the story.

Use the communication board to describe the size of

the objects (see below)



Goldilocks and the three bears - Kids Stories - LearnEnglish Kids British Council

https://www.youtube.com/watch?v=Oaw-d3r_glc

Please, find below an **aided language display** board to increase language output during activities.

Ask or model your child to point at the symbols to make one, two, three-part sentences.

